

Catalog #:

Type:

Date:

Project: Notes:

2" acrobat LED Adjustable Baffle - Warm Dimming Remodel Housing Round or Square / Trimmed or Trimless

Description

- Acrobat adjustable baffle delivers delivers over 600lm through a 2" aperture with four optical distributions. Adjustable mechanism allows for precise aiming up to 35° tilt and 360° rotation. Delivered lumens are maintained in different ceiling thicknesses.
- No ceiling access required.

LED Light Engine

Warm dimming LED technology provides the natural sensation of circadian rhythm.

Field Replaceable Dimming Driver

- Power factor > 0.9, 50/60Hz
- Multiple dimming drivers available
- Complies with IEEEC62.41 surge protection

Adjustability

Locking 360° horizontal rotation and 35° tilt (Note: 2" ceiling thickness limits mechanism to 25° tilt)

Housing

Non-IC rated housing must be kept a minimum of 3" from insulation. 18 gauge galvanized steel housing and junction box with (3) 1/2" trade size knockouts. Includes (2) steel compression clips for installation below the ceiling. Max. ambient temperature: 104°F (40°C)

Ceiling Thickness

- Accommodates ceiling thickness from 1/2" to 2"
- · Delivered lumens are maintained through entire range

Trim Style

- Die-cast aluminum cut angle baffle trim with frosted lens in powder coat finishes, consult factory for custom finishes
- · Trimless mud plate option available

Emergency

Remote inverter operates for 90 minutes with remote test switch available, requires above ceiling access.

Listing/Warranty

- Patent pending
- Five (5) year limited warranty
- UL listed to US and Canadian standards for wet locations



Housing Order Matrix (Example: A2-RM10S-RWH00)

Installation Type	Wattage	Driver		Apertu	ure	Flange	Finish	Rev
A2-RM (Non-IC)	10 (10W) 15 (15W) 20 (20W)	LR1	(ERP, Universal Dim, Triac/ELV/0-10V 10% 120-277V) (Remote Lutron Hi-lume® 2-Wire 1% 120V) (Remote ERP, Universal Dim, Triac/ELV/0-10V 10% 120-277V)	-S	(Round) (Square)	BL SA	(White) (Black) (Satin Aluminum) (Bronze) (Trimless)	00

. Forward and reverse phase dimming at 120V only 2. Driver is accessible from below ceiling

Trim Order Matrix (Example: A2-5RWHWD30-00)

Trim	Aperture	Reflector Finish	LED Light Engine	Optic	Rev
A2-5	R (Round) S (Square)	WH (White) BL (Black) SA (Satin Aluminum) BZ (Bronze)	WD (Warm Dim)	10 (Spot) 30 (Narrow Flood) 50 (Flood) 80 (Wide Flood)	-00

Accessories

(Round Rough-in Plate) (Round Rough-in Plate, 10pcs)
(Round Rough-in Plate, 5pcs)
(Square Rough-in Plate) (Square Rough-in Plate, 10pcs)
(Square Rough-in Plate, 5pcs)

Optics

A2-10-OPTIC	(10° Spot)
A2-30-OPTIC	(30° Narrow Flood
A2-50-0PTIC	(50° Flood)
A2-80-0PTIC	(80° Wide Flood)

Emergency

EM-1000	(25W	LED	Remote	Inverter)
EM-1002	(10W	LED	Remote	Emergency Driver)
EM-1003	(35W	LED	Remote	Inverter)
EM-1004	(50W	LED	Remote	Inverter)

Spec-00104 Revised 06/04/2020

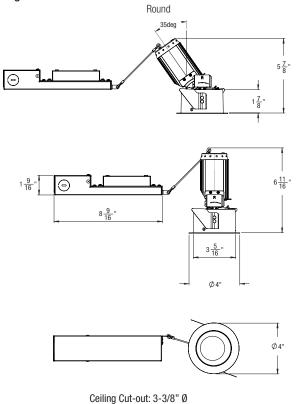


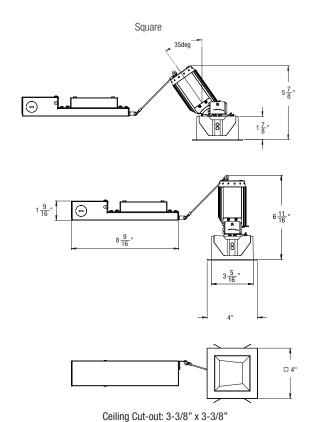
2" acrobat LED Adjustable Baffle - Warm Dimming

Remodel Housing

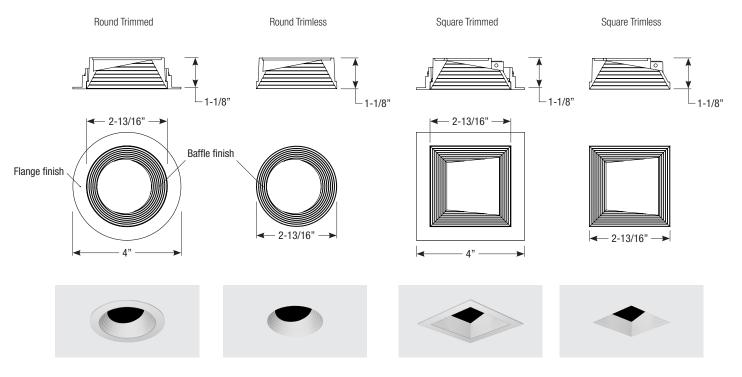
Round or Square / Trimmed or Trimless

Housing Dimensions

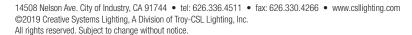




Trim Dimensions



Spec-00104 Revised 06/04/2020





Catalog #: Project: Notes: Type: Date: